## **HOLIDAY HOMEWORK CLASS II**

"Summer vacation is a time to recharge, explore and have fun".

### Dear Parents

Summer vacation is a time for you and your children to enjoy and spend time together, and create lasting memories.

Remember, it is also a time to learn and grow. During this vacation, engage your children in activities that will stimulate their minds, build their physical abilities, and broaden their horizons. So, let's make the most of this time together and have an amazing summer vacation!



## **English**

1. Paste pictures of famous food of Andaman and Nicobar Island and label them. Count the number of vowels and consonants in each name and write them under the names.



- 2. Picture Composition on A- 3 sheet
- Paste a picture (or draw one) and write 4-5 sentences about it. Example topics: A Park, A Birthday Party, A Day at the Zoo.




- 3. Make a separate notebook
  - Do half a page of handwriting for 15 days
  - Learn and write 10 new English words you found while reading. Use each word in a sentence.

# हिन्दी

१. अंडमान और निकोबार द्वीप के दर्शनीय स्थलों के चित्र चिपकाकर उनके नाम लिखे।(A ३ शीट पर)



- २. एक अभ्यास पुस्तिका में १५ दिन आधा पृष्ठ सुनेख निखें।
- पंचतंत्र की कोई ५ कहानियां पढ़े। एक कहानी का बुक कवर बनाएं।



E.V.S-Fold the paper and create a booklet on Lakshadweep islands-a)Paste pictures on flora and fauna of the islands.

Flora and Fauna of Lakshadweep Islands









# b)Paste pictures of state symbols of Lakshadweep islands.







- Find out the total land area of the territory of Andaman and Nicobar islands?
- .Make a model of an Abacus using an empty card board box,3 sticks and beads of different colours.
- Make a record of temperature of the day and night for 10 consecutive days of Andaman and Nicobar islands. Find the difference between the minimum and maximum temperature.

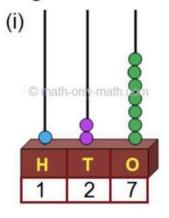
Day	Maximum Temperature	Minimum Temperature	Difference
	remperature	remperature	

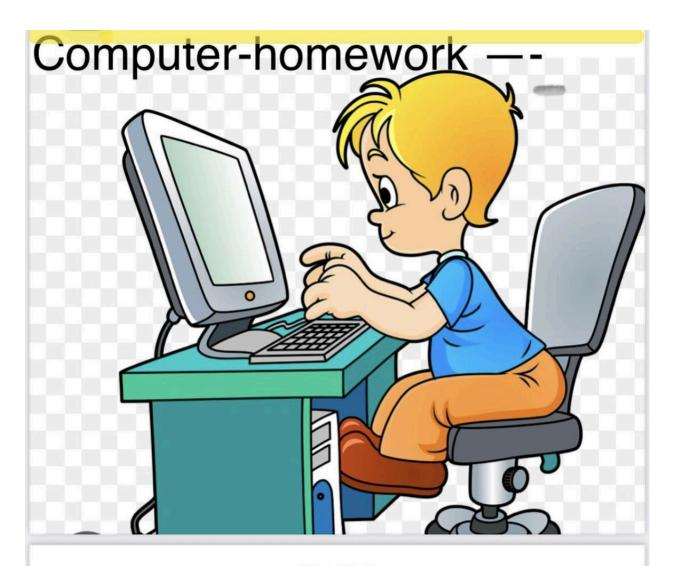
# Do the work in a separate notebook.

- 1. Learn and write tables from 2 to 10.
- 2 . Do addition and subtraction sums at home. Form your own word problems for addition and subtraction(without carry over) 10 questions each.

# **Model**

Make an abacus using different coloured beads.





## **CLASS II**

Make a poster on birthday card of your parents /grandparents in the

given software and get a print out of the same to school

**Tux Paint**